

e-Treasury Business Banking/WOL Migration Alerts Comparison

User Options & Report Differences

July 10, 2023





Table of Contents

verview	3
e-Treasury: Alerts	4

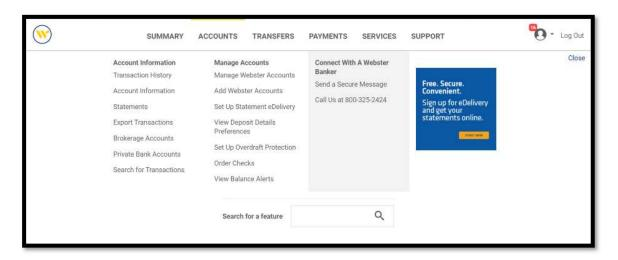


Overview

To facilitate the migration of Webster clients to e-Treasury Business Banking, this document details differences between Webster Online's (WOL) and e-Treasury Business Banking's Alerts functions. Illustrations include user options throughout this feature.

WOL vs. e-Treasury Business Banking Alerts

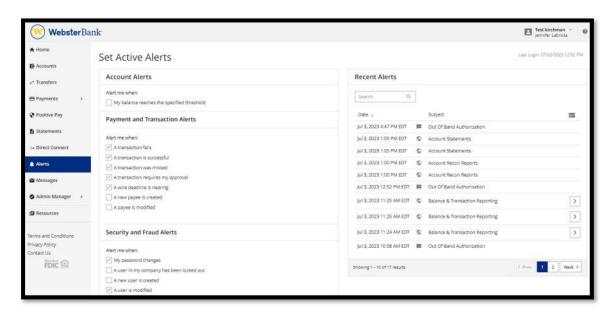
WOL's View Balance Alerts is the equivalent of e-Treasury's Alerts.





e-Treasury: Alerts

Set up or edit your account alerts by selecting Alerts from the menu.

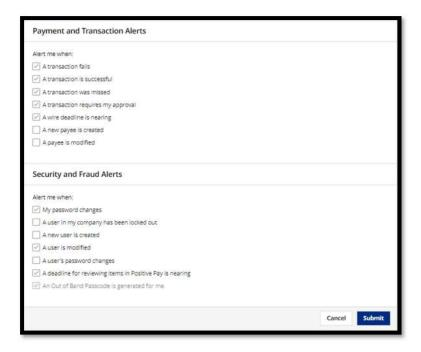


To set up your balance alerts, select the My balances reaches the specified threshold checkbox, then select the account(s), and enter a value in the Balance is Below and/or Balance is Above field(s). Click Submit.





Under Payment and Transaction Alerts, and Security and Fraud Alerts check the alerts you want to enable.





You can also view your Recent Alerts. Clicking on the arrow to the right will provide extended information.







Webster Bank, N.A. Webster, Webster Bank, the Webster Bank logo, and the W symbol are trademarks of Webster Financial Corporation and registered in the U.S. Patent and Trademark Office. © 2023 Webster Financial Corporation. All Rights Reserved.